# **HAMMETT**



1701 SQ.FT.



3-5 BEDROOMS



2.5 BATHROOMS

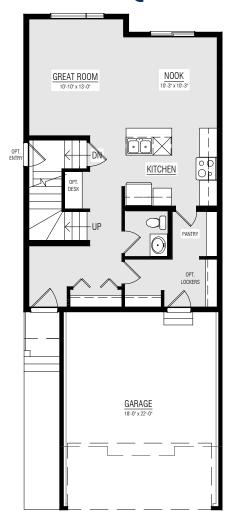
22'




MAIN FLOOR 706 SQ.FT.

**UPPER FLOOR** 995 SQ.FT.

OTHER **ELEVATIONS** 











TRADITIONAL FARMHOUSE - ROSEWOOD



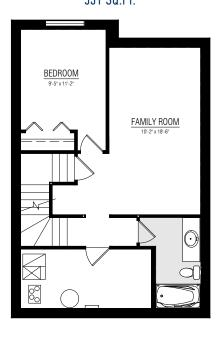


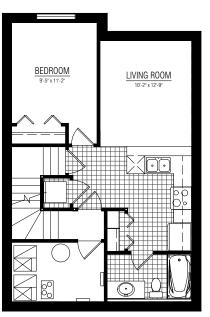
Copyright © Lincolnberg Master Builder, 2020. Revised September 16, 2021 3:26 PM. This plan is the property of Lincolnberg Master Builder. Floorplans, specifications and dimensions shown are approximate, and are subject to change without notice. All rights reserved, including the right to reproduction in whole or in part. Rendering(s) are artist concept only. E. & O.E.

#### **HAMMETT OPTIONS**

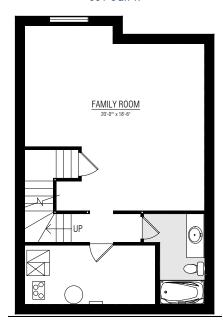
#### BASEMENT DEVELOPMENT 531 SQ.FT.

## BASEMENT SUITE DEVELOPMENT 560 SQ.FT.





531 SQ.FT.

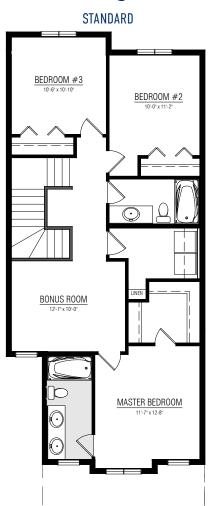


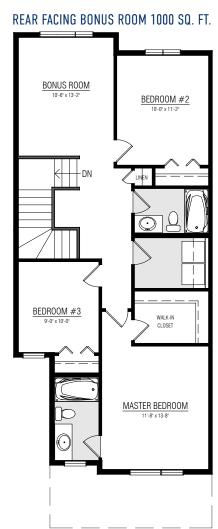


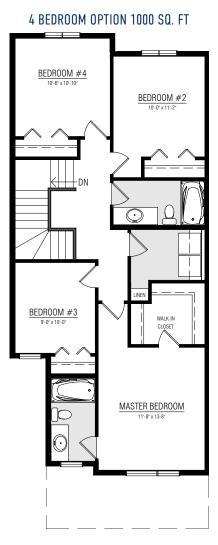
#### **HAMMETT OPTIONS**

UPPER FLOOR **995 SQ.FT.** 

### UPPER FLOOR OPTIONS









#### **HAMMETT OPTIONS**

### UPPER FLOOR OPTION

#### MAIN FLOOR OPTIONS

BEDROOM 2 + 40 SQ. FT.



NOOK + 40 SQ. FT.

GREAT ROOM
10-10" x 13-0"

NOOK
10-3" x 12-2"

KITCHEN

#### L-SHAPED PENINSULA

